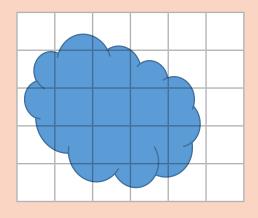


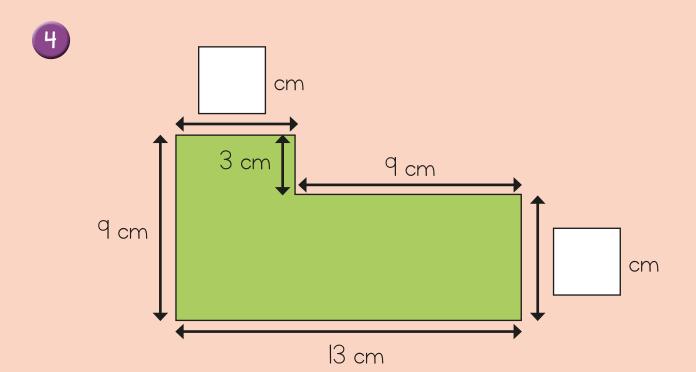
From White Rose Maths schemes for Year 5 Autumn Term **BLOCK 5 - PERIMETER AND AREA**

The shape is drawn on a centimetre square grid. I cm Icm cm^2 What is the area of the shape? What is the perimeter of the shape? cm The two rectangles have the same area, so they must have the same perimeter. 6 cm 2 cm 12 cm Explain why Eva is wrong.

3 Estimate, in squares, the area of the shape.





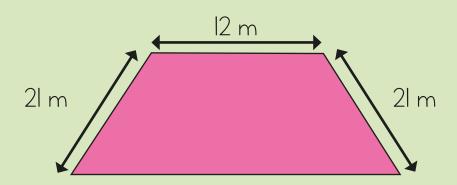


Fill in the missing lengths.


Work out the perimeter of the shape.



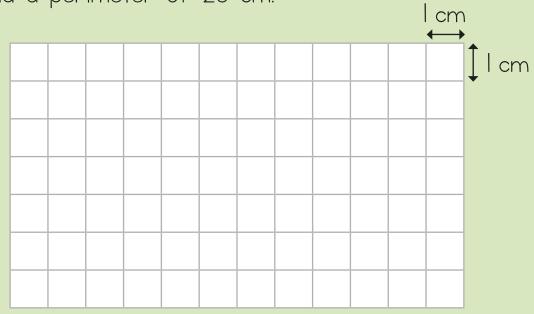
5 The perimeter of the shape is 70 m.

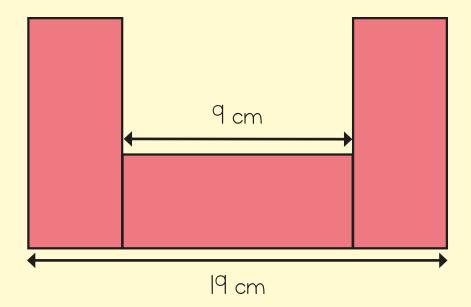


Work out the missing length.




6 Draw a rectangle that has an area of 30 cm² and a perimeter of 26 cm.

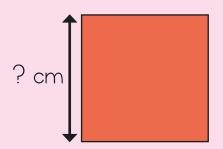


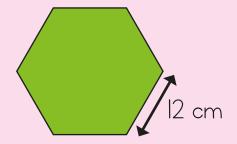


Work out the area of the shape.



8 The square and the regular hexagon have the same perimeter.





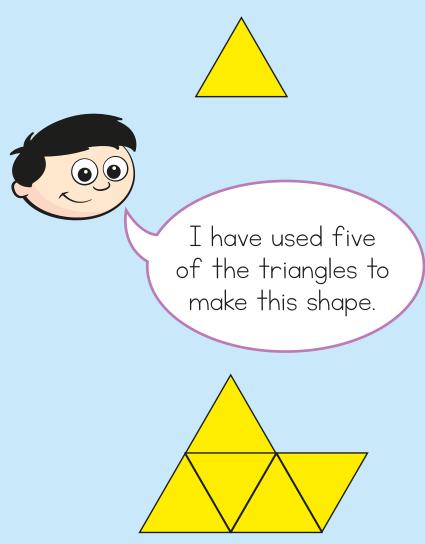
Work out the length of one side of the square.



9 Ms Hall wants to paint a wall measuring 4 m by 9 m.

Each tin of paint covers 5 m²
How many tins of paint will she need?



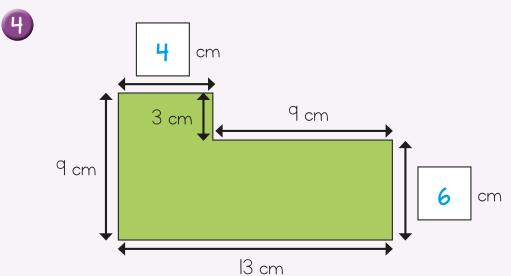


What is the perimeter of the new shape Dexter has made?

Answers

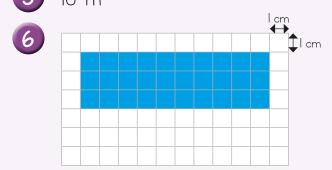


- 7 cm² H cm
- 2 Eva is wrong because although the areas are equal, the perimeter of the first rectangle is 20 cm and the second is 28 cm.
- 3 14 squares



perimeter = 44 cm

5 16 m



 $7 135 \text{ cm}^2$

9 8 tins

8 18 cm

10 42 cm