



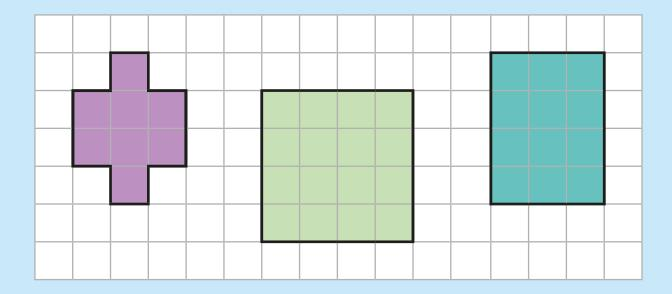


From White Rose Maths schemes for Year 4 Spring Term

BLOCK 2 - AREA

Tick the shape with the greater area.

Match each shape to its area.

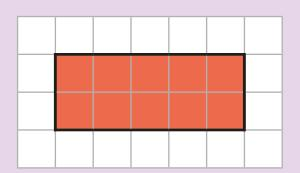


16 squares

8 squares


12 squares

3 What is the area of the rectangle?






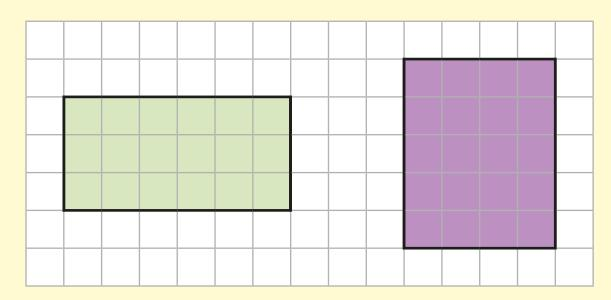
Explain how you worked out your answer.




4) Draw two different shapes with an area of 12 squares.



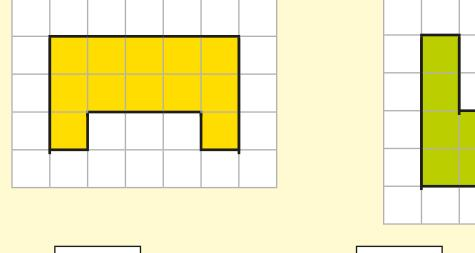
5 Tick the shape with the greater area.



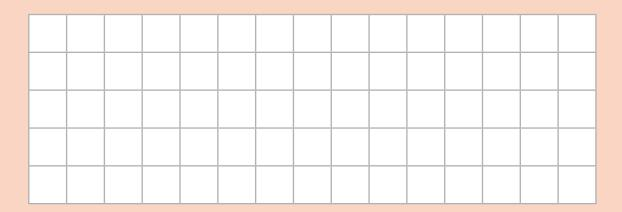
Explain your answer.



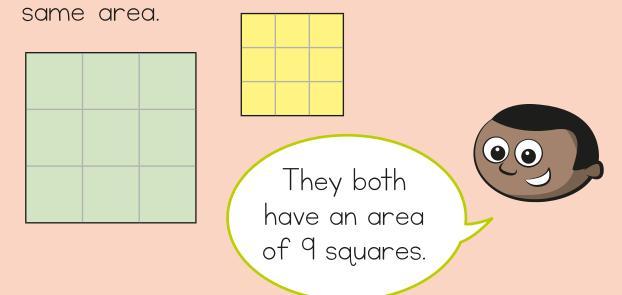
6 What is the area of each shape?







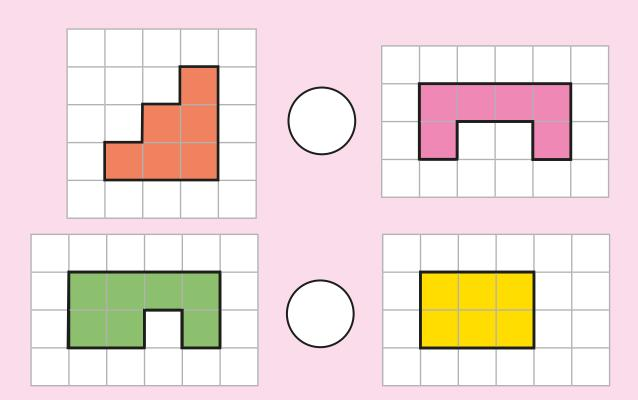
8 Mo thinks these two shapes have the



Is Mo correct? Explain your answer.

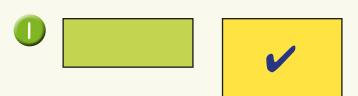


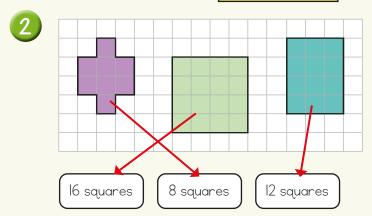
9 Write <, > or = to compare the areas.



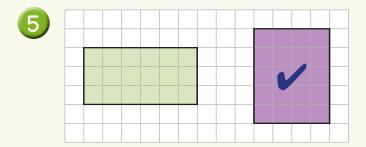
## **Answers**







- 3 10 squares



The purple shape has the greater area because it has an area of 20 squares, while the green shape has an area of 18 squares.

6 | 12 squares, 7 squares



8 No. Although both shapes have 9 squares, the green squares are bigger, so the green shape has a greater area.

